

Logging in to SAP HR 2.0

The following instructions will assist you in viewing an employee's school of graduation, year, and program information on the **IT 0022**, **Education SAP HR 2.0 Infotype**.

To access **Human Resources**,

- **▼** Log in to the **Employee Portal**
- ▼ Click on the ERP tab

On the MDCPS Overview screen,



▼ Click on the Human Resources tab

The Human
Resources
Transactions screen
will be displayed,
followed by an
intermediate Menu.

Click on **Transactions**





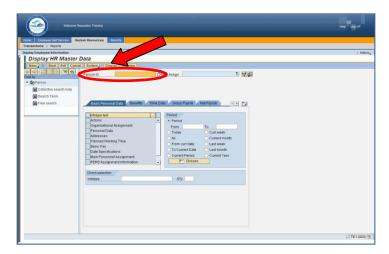
On the **Human Resources Transactions**screen,

▼ Click on Display Employee Information

The **HR Master Data** screen will be displayed.



On the HR Master Data screen, in the Person ID field,



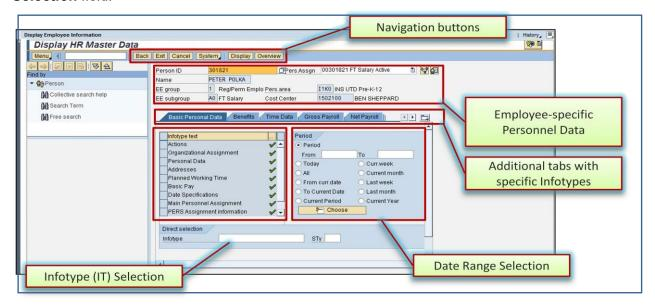
▼ Type the employee number

▼ Click on **Display**

The **Display HR Master Data** screen will be displayed for the employee.

HR Master Data Screen

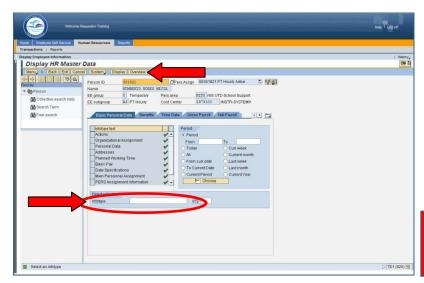
The **HR Master Data** screen displays employee-specific personnel data. From this screen information can be viewed by typing the assigned Infotype (IT) number in the **Infotype Selection** field.





IT 0022, Education Screen

The employee's school(s), date(s), and program(s) of graduation are viewed on **IT 0022**, **Education**.



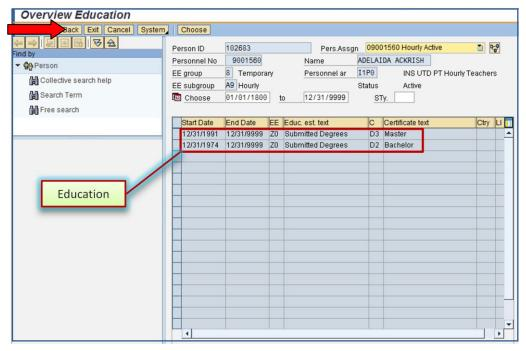
To view IT 0022, Education, in the Direct selection section,

- **▼ Type** the IT number (0022) in the **Infotype** field
- **▼ Click** on **Overview**

The IT 0022, Education screen will be displayed.

Note: Infotypes can also be viewed by clicking/scrolling on the specific tabs.

IT 0022, Education Screen



▼ Click on Back to return to the HR Master Data screen

Whom to Contact for Assistance

For questions or comments, please submit a *Self Service* incident at: http://ism.dadeschools.net/HEAT/Default.aspx